

BANK

Fineco UK Presentation

Paolo Di Grazia Deputy General Manager and Head of Global Business

FINECO. SIMPLIFYING BANKING

Milan, May 11th 2020

WHY FINECO CAN BE SUCCESSFUL IN THE UK

The UK market is fragmented among many highly specialized operators. Fineco will intercept traditional banks users, combining high quality and convenience into a "one-stop shop"

SEPARATION ////	3 NEEDS					
ONE S	TOP SOLU	TION				
BROKERAGE	INVESTING	PAYMENTS				
PREMIUM SERVICE WITHOUT PREMIUM PRICE						





WHAT WE HAVE LEARNT FROM OUR CLIENTS

Customers use all account services: trading, payment and multicurrency

MULTICURRENCY

NATURAL ACQUISITION

TRADING & PAYMENTS

SIGNIFICANT OVERLAP

50%

of our **customers** did at least one multicurrency operation 50%

of our **traders** uses the debit card

46%

Source: Fineco survey, march 2020

FINECO MULTICURRENCY USERS INVEST OR TRADE WITH COMPETITORS

we plan to intercept these users with investing products, a new trading pricing and a targeted communication



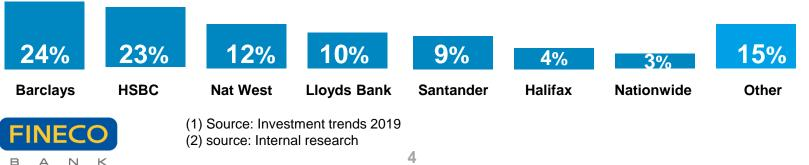
MULTIPLE TARGETS, MULTIPLE SOURCES, INFLOW FROM TRADITIONAL BANKS

Thanks to an integrated business model, Fineco can acquire customers from various sources, including traditional banks, not only from specialized operators.

TARGE T	SOURCE	NEW COMERS AVG Y/Y	MARKET SIZE	+310ĸ
OTC users	Traditional banks, new comers OTC competito	+17K	102 K retail traders ⁽¹⁾	OVERLAP AMONG STOCK BROKING &
Stock broking	Traditional banks, stockbroking, DTC platform	+70K	790K investors (1) ≥1 share deal/year	SELF INVESTORS USERS
Funds self	Traditional banks, stockbroking, DTC platform	+23bn (11% yoy)	1 trillion (1) addressable wealth uk	22%
Multi currency	Traditional banks		4.2M UK freq. travelers personal income £60k+ ⁽²⁾	YEAR NEW PLATFORM USERS UNDER 35

Fineco inflows from 2017 up today

Α



FINECO VS COMPETITORS - PRODUCT/SERVICES

		FINECO B A N K	IG	HARGREAVES LANSDOWN	Revolut	HSBC
<u>v</u>	Bank Account	<	X	Х	√	✓
BANKING	Multi Currency	<	X	Х	√	✓
ß	Debit Cards	<	X	Х	√	✓
	Shares	<	✓	✓	√	✓
	Bonds	<	X	✓	Х	✓
TRADING	Futures & Options	<	X	Х	X	Х
TRA	CFDs	<	✓	Х	X	х
	FX	<	✓	Х	X	Х
	Analytic tools	<	X	Х	X	х
Ů	Funds	<	X	✓	X	✓
INVESTING	ISA	✓ ●	✓	✓	X	✓
Ž	SIPP	✓ ●	X	✓	X	X



Next Coming - see page 16

FINECO VS COMPETITORS - FEATURES

Fineco platform: usability, reliability and advanced tools

	FINECO B A N K	IG	HARGREAVES LANSDOWN	Revolut	HSBC
Free Basic Market Data	✓	✓	✓	✓	✓
Real time DMA	✓	paid	X	X	X
Advanced Charting tool	✓	X	X	X	X
Recurring investments	✓	X	✓	х	✓
Strategie ordini (OCO, conditionals etc.)	✓	✓	Х	X	X
Stock screener	✓	X	X	X	X
Payments	✓	X	Х	✓	✓
Budget track	✓	X	х	✓	X
Open banking	✓	X	Х	✓	✓



Unique Selling Proposition FOR OTC AND STOCK BROKING

BEST IN CLASS PRICING 100% SUSTAINABLE

SHARE CFDs	Share CFD\Broker Buy 100 units	FINECO B A N K	IG	CNIC	SAXO BANK	Plus 500
ZERO	HSBC * 498.20 GBp	Ο	£10	£9	£8	£0,67
	APPLE * 225.64 USD	0	£15	\$10	\$10	\$9.5
NO ADDED SPREADS	BMW * 42.61 EUR	0	€10	€9	€10	€10.75
66.68% of retail investors lose money when trading CFDs with Fineco.			FINECO B A N K	IG	CINIC	S A X O B A N K
	CFD on UK INDEX		PIPS	PIPS	PIPS	PIPS
	Ftse100		0.6	1	1	0.8
UK SHARES		FINECO B A N K	HARGREAVES LANSDOWN	interactive	AJBell IG	AXO ANK Interactive Brokers
FLAT FEE	London Stock Exchang	e				
	Stock for £5,000	£2.95	£11.95	£7.99 ^(*)	£9.95 ^(*) £8	£8 £6
FINE	Stock for £20,000) £2.95	£11.95	£7.99 ^(*)	£9.95 ^(*) £8	£20 £6



(*) Plus Custody fees Benchmark data: March 2020

A COMPETITIVE MULTICURRENCY OFFER

Multi-currency accounts are typically expensive services for premium customers. FinecoBank multicurrency account is free.

- > Best spreads no commission
- > Visa debit in £ and in €

- > Free payments towards EEA
- > 20+ currencies

CHANGE RATE COSTS

	FINECO B A N K	Revolut	27 TransferWise	STARLING BANK	НЅВС	HARGREAVES LANSDOWN	interactive investor
£10,000	€25 =	€28,04 =	€42 =	€45 =	€84 =	€95 =	€168 =
	£22,3	£25	£37,44	£40,7	£74,88	£84,7	£150
£100,000	€250 =	€532 =	€420 =	€450 =	€840 =	€950 =	€560 =
	£222,88	£474,28	£374,43	£401,2	£748,8	£847	£499,24
£1,000,000	€2500 =	€ 5.572=	€3200 =	€4500 =	€8400 =	€9500 =	€2800 =
	£2228,8	£4.967,46	£2852,8	£4.011,77	£7.488,6	£8.470	£2.496

10k-100k-1mln simulation for payment and investment



THE MOST COMPETITIVE PLATFORM FEES

COMPETITORS DON'T HAVE

- > Multicurrency
- > Bank Account
- > Debit Cards
- > Wide Trading offer

PLATFORM FEES

Portfolio size	FINECO B A N K	HARGREAVES LANSDOWN	Ƴ A]Bell	BARCLAYS	F idelity	HSBC
£10,000.00	0.25%	0.45%	0.25%	0.20%	0.35%	0.25%
£50,000.00	0.25%	0.45%	0.25%	0.20%	0.35%	0.25%
£100,000.00	0.25%	0.45%	0.25%	0.20%	0.35%	0.25%
£250,000.00	0.25%	0.45%	0.25%	0.20%	0.35%	0.25%

TRANSACTION FEES

FINECO B A N K	HARGREAVES LANSDOWN	プAJBell	🏶 BARCLAYS		Нѕвс
£0.00	£0.00	£1.50	£3.00	£10.00 ^(*)	No online Phone dealing only
					(*) Buy cost only Benchmark 2020



TWO-STEP MARKETING STRATEGY

Acquisition first step will focus on the segment with the highest and fastest margins - brokerage - then the campaign will be also extended to investing

PREMIUM SERVICE WITHOUT PREMIUM PRICE

2Q 2020 TRADING

£0 CFD equity Index £2.95 stock brokerage

4Q 2020 D2C INVESTING

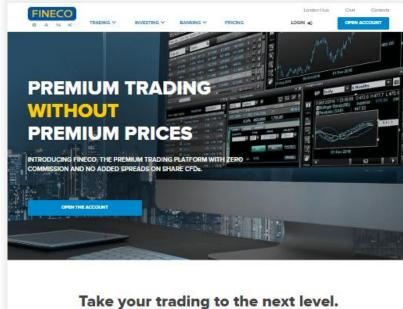
Max 0.25% annual platform fee Competitive pricing Enhancement multi manager open platform



MARKETING LAUNCH

BRAND NEW WEBSITE

Designed for trading and tailored for the UK market



20.00

COMPREHENSIVE APP

4.6 ***** + 210.000 reviews ***** AWESOME PLATFORM


De KR

Fineco is a very good platform. It | use it everyday to check is pretty much a one stop shop balance, buy/sell stocks, market features including forex trading, for all your trading needs.

INTUITIVE INTERFACE De DL

Simplistic Banking finally! With all trends, news, money transfer. all under one hood

ADVERTISING CAMPAIGN





MULTI-SUBJECT CAMPAIGN

Brand message







Product messages

(some examples)



US SHARES

66.68% of retail investors lose money when trading CFDs with Fineco.



SHARE CFDs

COMMISSION

FINECO

A N K

ZERO

66.68% of retail investors lose money when trading CFDs with Fineco.







FINECO

ANK

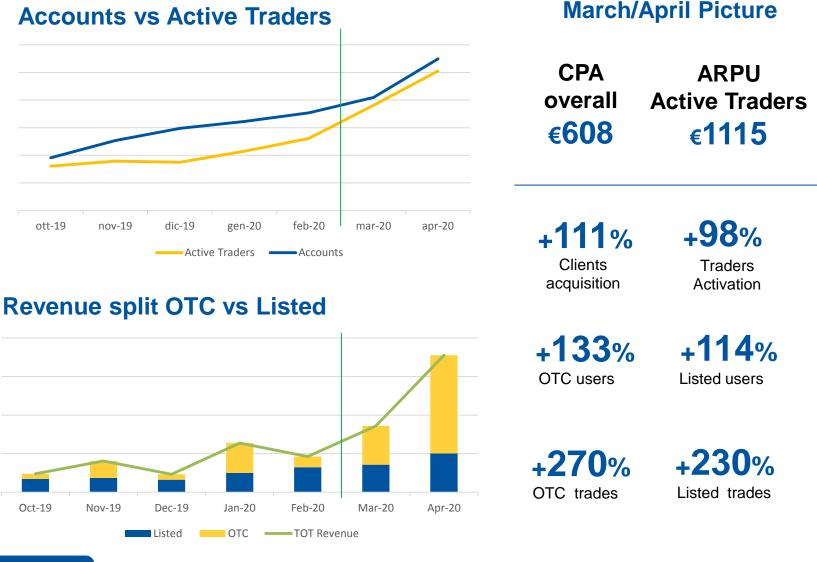
CURRENT BROKERAGE POSITIONING

- **New Clients path drivers**
- > Repricing
- > Positioning on brokerage
- > One Stop Solution
- >New Website
- >Volatility





FINECO UK CLIENTS – NEW CLIENT ACQUISITION

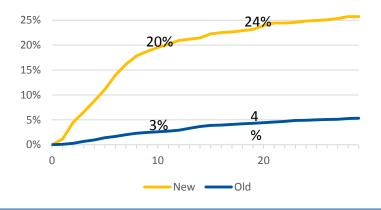




14

Fineco UK Clients - New Clients

% Clients activation first month Stock vs New



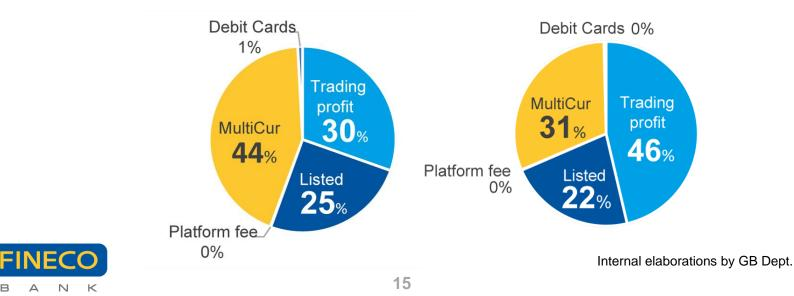
в

Α N **Highlight new Active Traders**

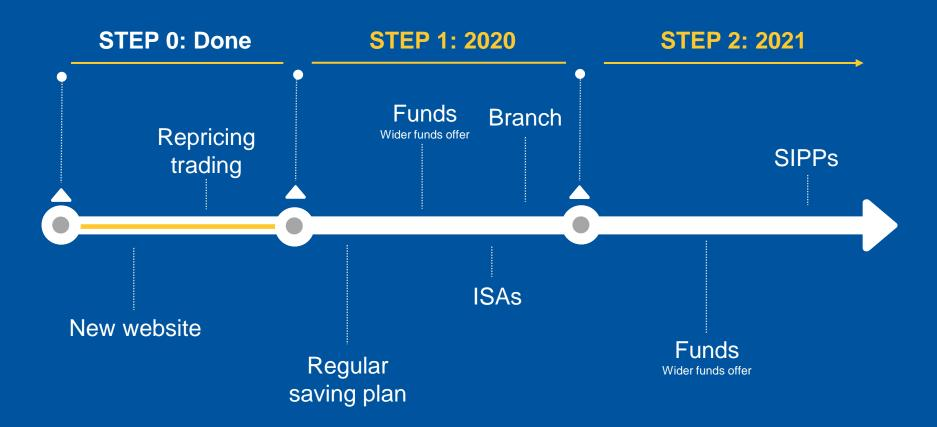
59% of them >5 trades per month

57% of their trades on CFDs

Revenue Split – Stock vs New



Next steps



A GROWTH PATH WITH A CLEAR GOAL: CLIENTS' WORLD CLASS EXPERIENCE

Funds development



AND MORE COMING



Disclaimer

- This Presentation may contain written and oral "forward-looking statements", which includes all statements that do not relate solely to historical or current facts and which are therefore inherently uncertain. All forward-looking statements rely on a number of assumptions, expectations, projections and provisional data concerning future events and are subject to a number of uncertainties and other factors, many of which are outside the control of FinecoBank S.p.A. (the "Company"). There are a variety of factors that may cause actual results and performance to be materially different from the explicit or implicit contents of any forward-looking statements and thus, such forward-looking statements are not a reliable indicator of future performance. The Company undertakes no obligation to publicly update or revise any forward-looking statements, whether as a result of new information, future events or otherwise, except as may be required by applicable law. The information and opinions contained in this Presentation are provided as at the date hereof and are subject to change without notice. Neither this Presentation nor any part of it nor the fact of its distribution may form the basis of, or be relied on or in connection with, any contract or investment decision.
- The information, statements and opinions contained in this Presentation are for information purposes only and do not constitute a public offer under any applicable legislation or an offer to sell or solicitation of an offer to purchase or subscribe for securities or financial instruments or any advice or recommendation with respect to such securities or other financial instruments. None of the securities referred to herein have been, or will be, registered under the U.S. Securities Act of 1933, as amended, or the securities laws of any state or other jurisdiction of the United States or in Australia, Canada or Japan or any other jurisdiction where such an offer or solicitation would be unlawful (the "Other Countries"), and there will be no public offer of any such securities in the United States. This Presentation does not constitute or form a part of any offer or solicitation to purchase or subscribe for securities in the United States or the Other Countries.
- Pursuant the consolidated law on financial intermediation of 24 February 1998 (article 154-bis, paragraph 2) Lorena Pelliciari, in her capacity as manager responsible for the preparation of the Company's financial reports declares that the accounting information contained in this Presentation reflects FinecoBank's documented results, financial accounts and accounting records.

